# OFFICE OF CAREER DEVELOPMENT ENVIRONMENTAL HEALTH GRADUATE REPORT 2013-2014

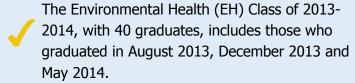


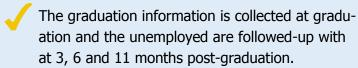


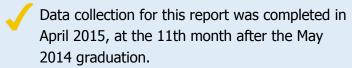


# Environmental Health Graduate Report

# Class of 2013-2014







Information collected includes salary range, amount of time spent job searching and number of resumes sent.



Department	Total	Total	Response
	Graduates	Respondents	Rate
EH	40	40	100%



#### **Graduate Degree Status**

Department	МРН	МЅРН	<b>Grand Total</b>
EH	33	7	40

### **Survey Respondents' Post-Graduation Employment Status**

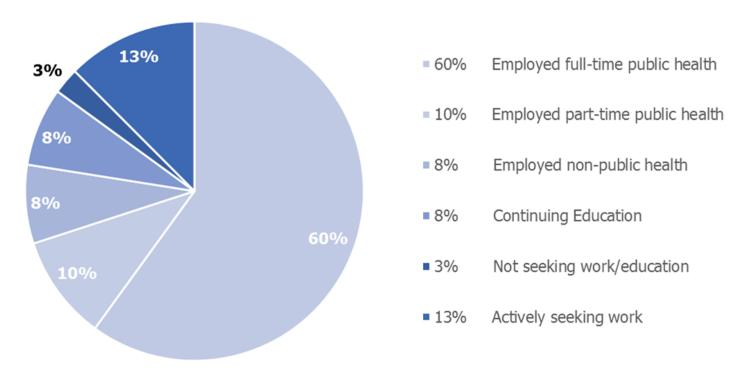
Of the 40 graduates, 40 provided their post-graduation employment status through the completion of the Graduate Information Survey.\*

Department	# of Graduates in Continuing Education	# of Graduates Not Seeking Work/ Continuing Education	# of Graduates Seeking Work	# of Graduates Employed Full-time/ Part-time	Did Not Respond to Survey (Unknown)	Total Graduates
Total	3	1	5	31	0	40
Rate	8%	3%	13%	78%	0%	100%

<sup>\*</sup>The data captured in the table above is required by the Council on Education for Public Health (CEPH).

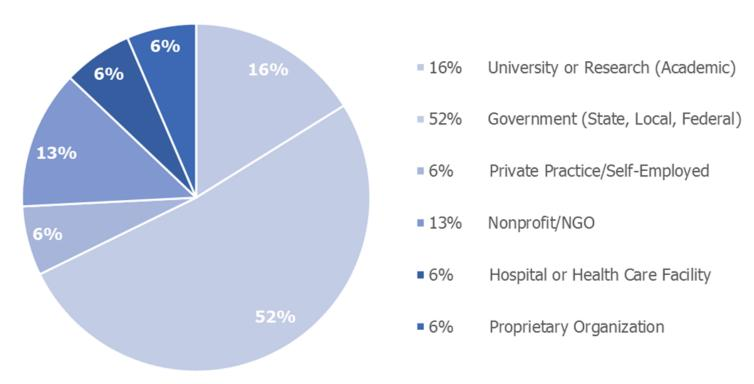
#### Employment Status (N = 40)

This chart indicates the status of the graduated class of 40.



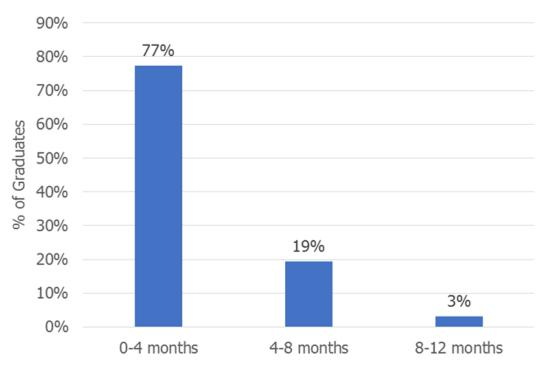
#### Employment by Sector (N = 31)

Among the 40 graduates, 31 (78%) reported that they are employed and provided information regarding their employment sector.



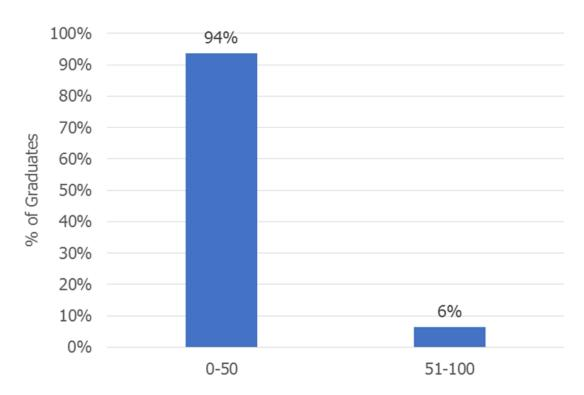
#### Job Search Period (N = 31)

Among the 31 employed graduates who provided information regarding the time taken to find employment, 77% found employment within the first 4 months of beginning their job search.



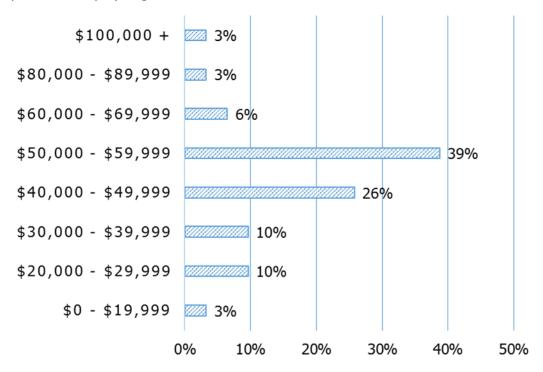
#### Number of Resumes Sent Out (N = 31)

Among the 31 employed graduates, 94% sent out no more than 50 resumes during their job search period.



#### Salary Range of Employed Graduates (N = 31)

Among the 31 graduates who accepted full-time and part-time employment reported salary information, below is a representation of the average starting annual salary ranges. The average starting salary range of the 31 full-time and part-time employed graduates is \$40,000—\$49,999.



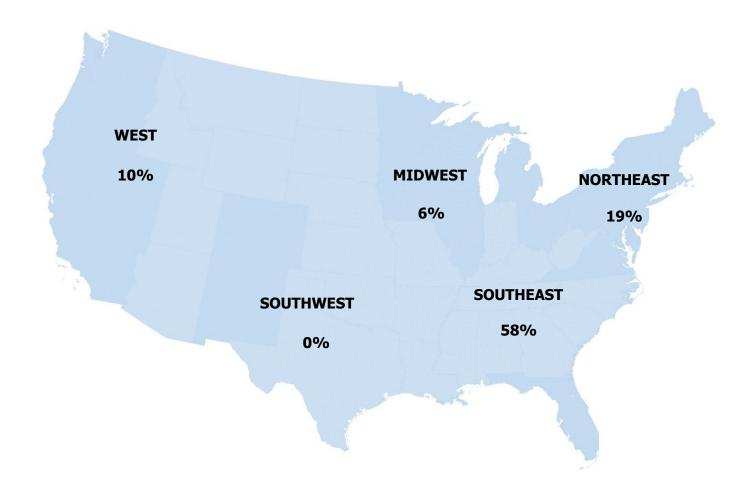
# Median Salary Range by Employment Sector (N = 31)

Among the 31 graduates who accepted full-time and part-time employment, 39% of graduates are employed with a median starting salary range of \$50,000-\$59,999.

Employment Sector	% of Employed Graduates	Median Salary Range
University or Research Institute (Academic)	16%	\$40,000—\$49,999
Government (State, Local, Federal)	52%	\$40,000—\$49,999
Hospital or Health Care Delivery Facility	6%	\$20,000—\$29,999
Nonprofit/NGO	13%	\$40,000—\$49,999
Proprietary Organization	6%	\$50,000—\$59,999
Private Practice/Self-Employed	6%	\$50,000—\$59,999

# Region of Employed Graduates (N = 31)

Among the 31 graduates who accepted full-time and part-time employment, the region where they reported being employed is shown below along with the percentage of graduates employed in the region.



Region	% of Employed Graduates	Median Salary Range
International	6%	\$50,000—\$59,999
Midwest	6%	\$20,000—\$29,999
Northeast	19%	\$40,000—\$49,999
Southeast	58%	\$50,000—\$59,999
West	10%	\$40,000—\$49,999

# 2013-2014 Graduate Employers and Job Titles (N = 31)

Among the 31 graduates that accepted full-time or part-time employment, 31 provided the name of their employer and their job title. Below are all 31 that were reported in order by organization name.

ORGANIZATION NAME	JOB TITLE
Anheuser-Busch	Environmental, Health, and Safety Group Manager
ASPPH/EPA	Fellow
Atlanta VA Medical Center	Staff Physician
BLH technologies	Public health research associate
California Department of Public Health	California EIS fellow
	ORISE Fellow (2)
	Surveillance Coordinator
Centers for Disease Control and Prevention (CDC)	Evidence Based Laboratory Medicine Fellow
	Global Program Management Fellow
	Environmental Justice Fellow
CDC: Emergency Response, and Recovery Branch	Public Health Associate
CSTE Fellowship Program	CSTE Applied Epidemiology Fellow
Emory University	Information Analyst
Littory Offiversity	PhD student
EPA/ASPPH	Fellow
FDA	Research Fellow
General Board of Global Ministries	Technical Officer, Monitoring and Evaluation,
Georgia Department of Agriculture	Emergency Coordinator
Georgia Emerging Infections Program	Research Interviewer
Mass. Coalition for Occupational Safety & Health	Massachusetts Promise Fellow
NorthShore University HealthSystems	Public Health Fellow
ORISE- EPA Fellowship	Research Fellow
PricewaterhouseCoopers	Experienced Consultant, Health Industries
Ridgeview Psychiatric Institute	RN
The Carter Center	Technical Advisor
Truven Health Analytics	Analytic Associate
Tufts ChildObesity180	Senior Program Coordinator, Research & Evaluation
UCSF Proctor Foundation	Study Coordinator
University of Colorado Cancer Center	Clinical Research Data Manager
University of North Carolina at Chapel Hill	Project Director

#### Location of Employed Graduates (N = 31)

Atlanta, GA

Aurora, CO

Boston, MA

Cartersville, GA

Chamblee, GA

Chapel Hill, NC

Chicago, IL

Concord, CA

Decatur, GA

Durham, NC

Lansing, MI

Laurel, MD

Namibia

New York, NY

Rockville, MD

San Francisco, CA

Smyrna, GA

South Sudan

Washington, DC